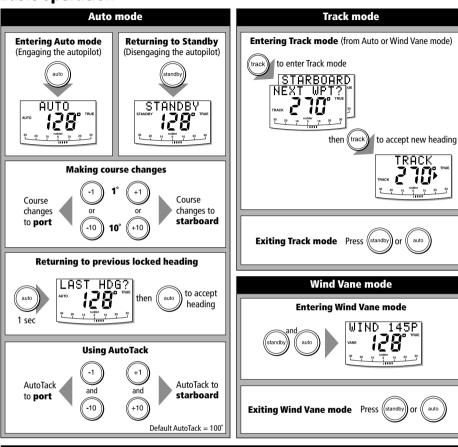
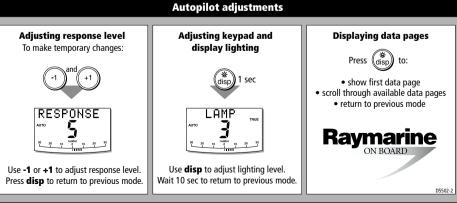
ST6001+ Control Unit Quick Reference Guide

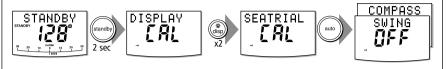
Basic operation



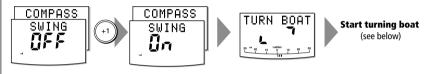


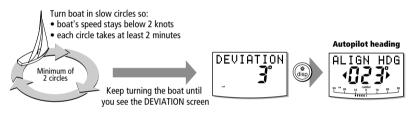


1 Enter Seatrial Calibration



2 Complete the compass deviation correction





- 3 Align the autopilot heading
- (a) Coarse adjustment: If COG is available from GPS, press then fine tune manually (see below).
- **(b)** Fine adjustment: If COG is not available (or after setting heading to COG), align autopilot heading manually:



4 Save changes



Tο

- save deviation correction
- save heading alignment
- return to STANDBY mode

D5476-1

Document number: 86062-1 (use with handbook: 81190-1)

Date: 11 May 2001

